DALI Push Dimmer

Model No.: DA-P

Push Dim/Address programmability/Dim speed adjustable/Memory function

Features

- Small Dimmer for DALI Drivers or Ballasts.
- Unidirectional and broadcasting communication.
- Control by conventional push-button, with or without memory:
 Short press: turn on /off light.
 Long press: dimming up/down.
- Dimming speed adjustable by rotary knob.
- Can be used as a DALI bus power supply to provide power.



Technical Parameters

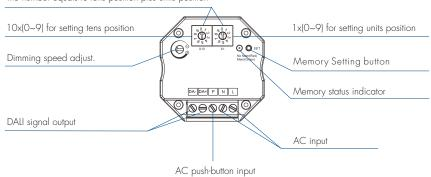
Input and Output	
Input voltage	100-240VAC
Input Signal	Push
DALI bus Voltage output	16VDC
DALI bus Current output	100mA max

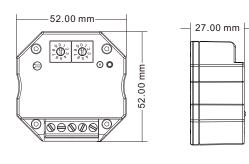
Environment	
Operation temperature	Ta: -30 °C ~ +55 °C
Case temperature (Max.)	Tc: +75°C
IP rating	IP20

Package	
Size	L60x W60 x H40mm
Gross weight	0.061kg
Warranty	
Warranty	5 years

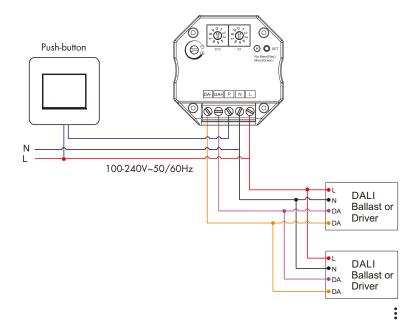
Mechanical Structures and Installations

Rotary switches for setting DALI address, the number equals to tens position plus units position





Wiring Diagram





Please carefully ensure all wire connections and polarities are correct and secure before applying power, otherwise this controller will be damaged.

DALI address setting

1. Address value = Left rotary switch value \times 10 + right rotary switch value.

For example: Left rotary switch value is 5, right rotary switch value is 4, Address value = $5 \times 10 + 4 = 54$.

2. Unicast mode: Address value 0-63 corresponds to DALI addresses 00-63.

Group mode: Address values 70-85 correspond to DALI groupings 0-15.

Broadcast mode: Left rotary switch value is 9.

PUSH dimming speed setting

- 1. The closer the arrow is to "+", the faster the PUSH dimming speed will be.
- 2. The closer the arrow is to "-", the slower the PUSH dimming speed will be.

Memory function setting

Short press the "SET" button to switch the memory function.

- 1. Without memory: LED indicator is red, PUSH dimming and then power on again, No change in light brightness.
- 2. With memory: LED indicator is green, PUSH dimming and then power on again, light restores the last brightness. Factory default: Without memory.

Push-button function

• Short press:

Turn on / off light.

• Long press :

Dimming up/down

Safety & Warnings

- DO NOT install with power applied to device.
- DO NOT expose the device to moisture.

User Manual Ver 1.0.0