4 Knob RGB/RGBW LED RF Controller

Model No.: V4-K

4 Channels / Wireless remote control/Four PWM frequency/Linear or logarithmic dimming/Numeric display

Features

- RGB/RGBW constant voltage LED RF controller, can also be used as a RGB/RGBW RF remote.
- 4 knob dimming, digital numeric display and easy key operation.
- Match with RF 2.4G single zone or multiple zone RGB/RGBW remote control optional.
- 256 levels 0-100% dimming smoothly without any flash.
- Built in 10 dynamic mode, include jump or gradual change style.
- PWM frequency 1000/2000/4000/8000Hz selectable.
- Logarithmic or linear dimming curve selectable.



CE RoHS emc RED

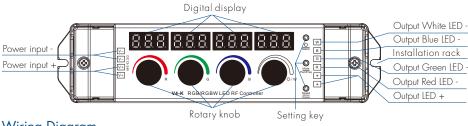
Technical Parameters

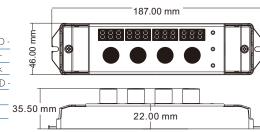
| Input and Output | | | |
|-------------------------|-------------------|--|--|
| Input voltage | 12-24VDC | | |
| Input current | 16.5A | | |
| Output voltage | 4 x (12-24)VDC | | |
| Output current | 4CH,4A/CH | | |
| Output power | 4 x (48-96)W | | |
| Output type | Constant voltage | | |
| Environment | | | |
| Operation temperature | Ta: -30°C ~ +55°C | | |
| Case temperature (Max.) | Tc: +85°C | | |

| Dimming data | | | | |
|-------------------------|-------------------------|--|--|--|
| Input signal | Knob + Key + RF 2.4GHz | | | |
| Control distance | 30m(Barrier-free space) | | | |
| Dimming gray scale | 256 levels | | | |
| Dimming range | 0-100% | | | |
| Dimming curve | Logarithmic or linear | | | |
| PWM Frequency | 1000/2000/4000/8000Hz | | | |
| Warranty and Protection | | | | |
| Warranty | 5 years | | | |
| Protection | Reverse polarity | | | |

| Safety and EMC | | | | |
|------------------------|---------------------------|--|--|--|
| EMC standard (EMC) | ETSI EN 301 489-1 V2.2.3 | | | |
| ETTIC Standard (ETTIC) | ETSI EN 301 489-17 V3.2.4 | | | |
| Safety standard | EN 62368-1:2020+A11:2020 | | | |
| Radio Equipment(RED) | ETSI EN 300 328 V2.2.2 | | | |
| Certification | CE,EMC,RED | | | |
| Package | | | | |
| Size | L190 x W50 x H38mm | | | |
| Gross weight | 0.154kg | | | |
| | | | | |

Mechanical Structures and Installations





Wiring Diagram

• Work as RGB LED controller



• Work as RGBW LED controller



• Work as RGB/RGBW RF remote



User Manual Ver 2.0.1 -

Operation

4 knob dimming





Red Brightness (000-255)





Green Brightness (000-255)





Blue Brightness (000-255)





RGB: Total Brightness(000-100) RGBW: White Brightness (000-255)

3 key setting

Short press: Turn on or turn off the light. When light is off, display "OFF".



Long press 5s: Enter RF remote matching state, display "RLS", within 5s, press on/off key or zone key of the RGBW RF remote, display "RLO", match is successful.



Long press 10s: Until display "RLE", delete all matched RF remote.

Long press 15s: Restore factory default parameter(Default RGBW mode), display"RES".



Short press: Switch between 10 dynamic change mode (P01~P10).

Long press 5s: Prepare for setup output PWM frequence, then short press mode key to switch between

1000Hz("F10"), 2000Hz("F20"), 4000Hz("F40") or 8000Hz("F80"). Higher PWM frequency, will cause lower output current, higher power noise, but more suitable for camera(No flickers for video).

Long press Mode key for 2s or timeout 10s, quit output PWM frequence setting.



Short press: Set mode speed, switch between 1-10 level speed (S-1, S-9, S-F).

Long press 5s: Prepare for setup output brightness curve, then short press speed key to switch between linear curve("C-L") or logarithmic curve("C-E"). Long press Speed key for 2s or timeout 10s, quit output brightness curve setting.

RGB/RGBW light setting: Press and hold the "Match" and "Speed" key for 2s to switch between RGB or RGBW light type. The rightmost digital tube show "CH3" (RGB) or "CH4"(RGBW) momently.

RGB/RGBW dynamic mode list

| No. | Name | No. | Name |
|------|---------------------------|-----|-----------------------|
| PO 1 | RGB jump | P06 | RGB fade in and out |
| PO2 | RGB smooth | P07 | Red fade in and out |
| PO3 | 6 color jump | PO8 | Green fade in and out |
| P04 | 6 color smooth | P09 | Blue fade in and out |
| PO5 | Yellow cyan purple smooth | P10 | White fade in and out |

4 Knob Controller Work as RGB/RGBW RF remote

This 4 knob controller work as RGB/RGBW RF remote can match with one or multiple RGB/RGBW LED RF controller. End user can choose the suitable match/delete ways. Two options are offered for selection:

Use the controller's Match key

Match:

Short press match key of receiver,

immediately press on/off key on the knob controller.

The LED indicator fast flash a few times means match is successful.

Delete:

Press and hold match key of the receiver for 5s to delete all match, The LED indicator fast flash a few times means all matched RF remotes were deleted.

Use Power Restart

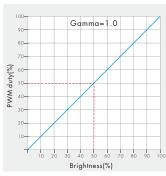
Match:

Switch off the power of the receiver, then switch on power, repeat again. Immediately short press on/off key 3 times on the knob controller. The light blinks 3 times means match is successful.

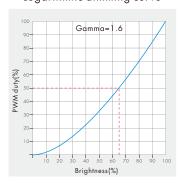
Switch off the power of the receiver, then switch on power, repeat again. Immediately short press on/off key 5 times on the knob controller. The light blinks 5 times means all matched remotes were deleted.

Dimming curve setting

Linear dimming curve



Logarithmic dimming curve



User Manual Ver 2.0.1 -