

Specification

Checked	Approved
	Checked

Confirmed	Approved
	Confirmed

UL

CE

RoHS

2835 SMD

128 LEDS/M

LED Strip DC **24V** 1P **20**

5 years



Model: RD00C8TC-A

5000*10, 640pcs 2835 SMD LED, bare board series with high luminous efficacy, 24Vdc, constant voltage, LED flex strip

Figure:



Features:

- Luminous efficacy 132lm/W, high efficiency and saving energy;
- Spectroscopic standard ERP, one BIN only, good color uniformity;
- 3oz pure copper PCB, low attenuation;
- Strong oxidation resistance by silver;
- Silver-Tin pad design, easy soldering;
- O CE, ROHS, UL compliant
- The product with "-T" needs to use with aluminum profile because of the high power;

Applications:

Suitable for hotel, shopping mall, home, cabinet, show frame, etc. as main lighting, indirect lighting, cove lighting, contour lighting, decorative lighting, etc.

Warranty:

○ 5 years or 22,000 hours, whichever comes first.

Optical and Electrical Parameters:

Da.	LED	CT (K)	D.	0004	Beam SDCM Angle (°)	Lumino us Flux	Luminou s	Workin g	Working current (mA)		Power (W/piece)	
P/N	Color	WL (nm)	Ra	SDCM		(lm/m)	Efficacy (Im/W)	voltage (VDC)	1m[3 9.37i n]	5m[1 96.8 5in]	1m[39.3 7in]	5m[1 96.8 5in]
RD00C8TC-A	White	1800	≥90	≤ 5	≥115	972	81	24	500	2100	12	50.5
RD00C8TC-A	White	2200	≥90	≤5	≥115	1207	101	24	500	2100	12	50.5
RD00C8TC-A	White	2400	≥90	≤5	≥115	1292	108	24	500	2100	12	50.5
RD00C8TC-A	White	2700	≥90	≤5	≥115	1356	113	24	500	2100	12	50.5
RD00C8TC-A	White	3000	≥90	≤5	≥115	1434	120	24	500	2100	12	50.5
RD00C8TC-A	White	4000	≥90	≤5	≥115	1578	132	24	500	2100	12	50.5
RD00C8TC-A	White	5000	≥90	≤ 5	≥115	1582	132	24	500	2100	12	50.5
RD00C8TC-A	White	6500	≥90	≤ 5	≥115	1549	129	24	500	2100	12	50.5



Others:

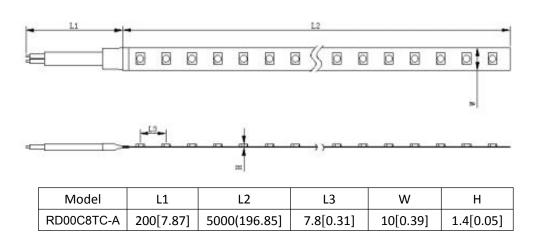
P/N			ng Temp	Storage Temp		Standard Storage Temp length			Max. cascading length		LED Qty	Weight	
	Grade	(℃)	(T)	(°C)	(T)	(m)	(inch)	(m)	(inch)	(pcs)	(g/piece)	(lb/piece)	
RD00C8TC-A	IDOO	-25~	-13~	-25~	-13~	E	106.0	F	106.0	100	17	0.027	
RD00C6TC-A	IP20	+60	+140	+70	+158	5	5 196.8	5 196.8	5	196.8	128	17	0.037

Notes:

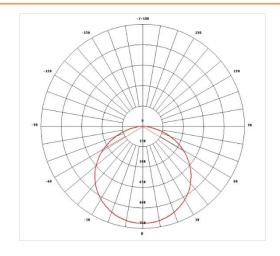
- (1) Testing environment temperature: 25±2°C [77±3.6°F];
- (2) The actual data of each single product may differ from above typical data which are subject to change without prior notice;
- (3) The above "--" means the parameters are not required temporarily
- (4)Considering the product with "-T" is of high power and will produce a certain amount of heat during work, stick it to the auxiliary material with good heat dissipation and ensure the operating environment of TC≤50°C.

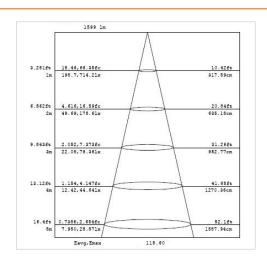
Profile Drawings:

Unit: mm[inch]



Light Distribution/Iso-illuminance Diagram:





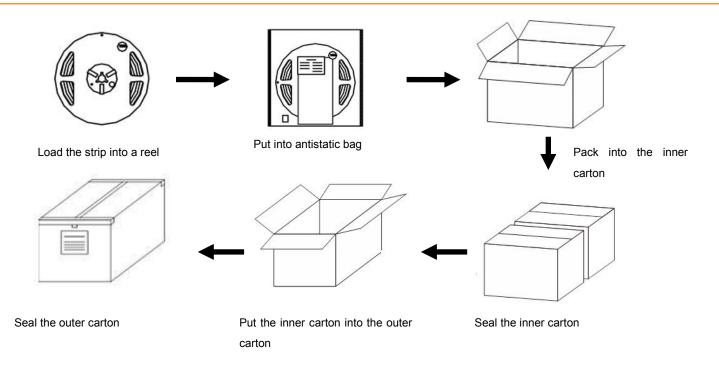
RD00C8TC-A



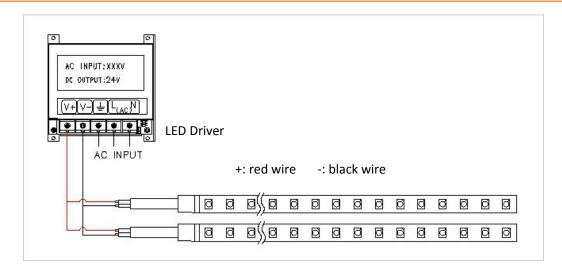
Packaging Information:

	04.	04.		Total Total weight —			Outer carton					
P/N	Qty (PCS/bag)	Qty (bag/carton)	Qty	TOLAI	weight	length		width		height		
	(FCS/bag)		(PCS)	(Kg)	(lb)	(mm)	(inch)	(mm)	(inch)	(mm)	(inch)	
RD00C8TC	-A 5	75	150	4.1	9.02	398	15.66	256	10.07	238	9.37	

Packaging Diagram:



Connection Instruction:



Note: Please connect the '+' and '-' of strips to those of driver output correctly.



Parts & Tools:

Product Spare Parts

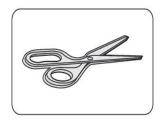


LED Strip

Self-provided Tools

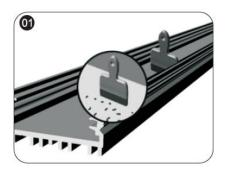


Electrical Drill & Drilling bit

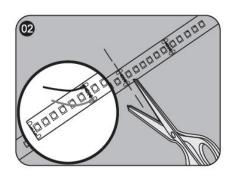


Scissors

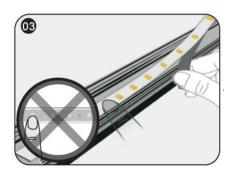
Installation Steps & Cautions:



 Make sure the mounting surface is clean before installation;




Calculate the needed length and cut off the extra length along cutting mark if necessary; if need to add wires, please weld them at the next location with printed mark

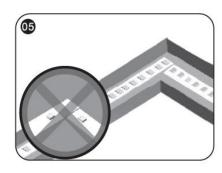


While sticking strips, peel off the release paper of the tape step by step. Don't peel off all release paper at a time to avoid getting your strip in a mess.

 \triangle Notes: No pressing the bead!



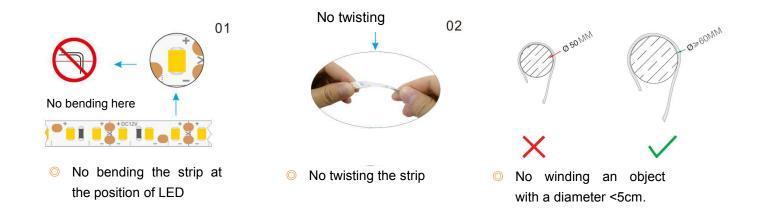
 Stick Mylar tape to isolate the cutting position from the bottom of profile inner slot to avoid short-circuit;





Connect strip wires to the output terminal of power supply, and dispose with waterproof, insulation, short-circuit and anti-corrosion protection at both the wire joints and the cut section of your strip (if any).





Troubleshooting:

Malfunctions	Possible Causes	Solutions			
	The power supply did not connect to power grid.	Power on			
All LEDs don't work	No electricity due to short-circuit of external power supply.	Remove the malfunction caused by short-circuit, power on again.			
	The wires of strips connect to power supply output reversely.	Check the connecting and ensure the wires are connected correctly.			
Part of LEDs don't work	 Part of power supplies do not have output. Part of wires of strips have malfunction. 	Check the power supply system.			
	Particular modules connected reversely.	Correct connection			
	Overloaded power supply;	Replace it with higher power supply			
Brightness of LEDs is weak or uneven	The power loss of power circuit is huge or the power loss of each circuit existing big difference.	Ensure working voltage of strips is within±5%V of rated voltage. 1. Shorten the length of wires between the first strip and power supply or replaced with wires with bigger diameter; 2. Ensure the cascading qty of string is less than or equal to the allowed maximum cascading qty, and each strip cascading qty is well-balanced.)			
	Exceed in qty of strips in series	Lessen the cascading qty for strip and ensure the qty for each electrical circuit is within the maximum cascading qty.			
LEDs are blinking	Poor contacted in the joints.	Find out and tackle malfunction immediately.			
LLD3 are billiking	2. Failures in power supply.	Power on			



Declaration:

- Stock Code: 002654
- If the external flexible cable of light box is damaged, please replace it by its manufacturer or its service agent or qualified person to avoid a hazard.
- The specific installation and cautions please refer to the user manual.
- The given data in this specification is based on our standard product. There may be existed slight difference compared with actual products.
- All Illustrations in this specification are for reference only.
- O This product is subject to change or modify without prior notice.
- ORISHANG OPTOELECTRONICS CO., LTD reserves the right of final explanation for this specification.

<End>

Rishang Optoelectronics Co., Ltd (stock code: 002654)

Add: Block 2, Hongfa jiateli High-Tech. Park Tangtou Ave., Shiyan, Bao'an Shenzhen Guang Dong, 518108, China.

Tell: +86-755-36988588 E-mail: info@ledlamps.com.cn

Website: www.ledlamps.com.cn

ine 3 400-880-2460

Email:info@ledlamps.com.cn Web:ledlamps.com.cn

Website

WeChat Account



