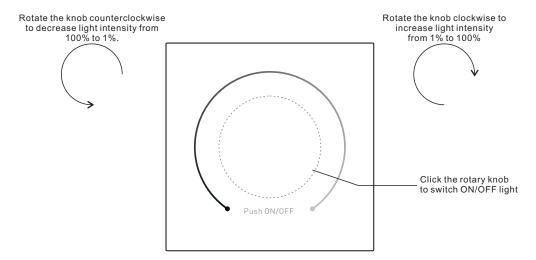




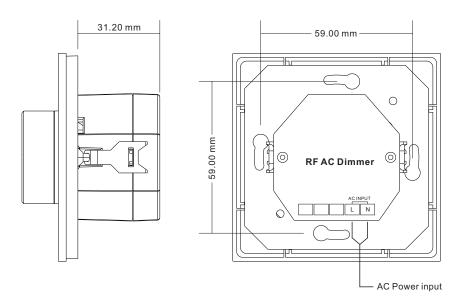


Important: Read All Instructions Prior to Installation

Function introduction



Front side



Product Data

Designation	AC RF Dimmer
Power connection	L, N AC mains
Operating voaltage	100-240V AC
Input current	15mA max.
Output	RF signal
Perm. Cable cross-section	14 mm2
Ambient temperature	0+50 °C
Type of protection	IP 20
Protection class	II
Dimensions	80x80x53mm

- · Rotation sensitive
- Compatible with all universal series RF receivers, radio frequency: 869.5/434MHz
- · Control single color
- Control 1 zone of RF receiver
- · Safe and reliable full isolation design

Safety & Warnings

- DO NOT install with power applied to device.
- DO NOT expose the device to moisture.

Operation

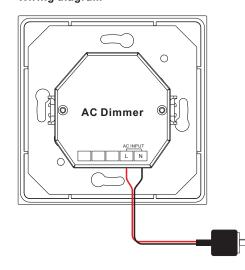
Pair with RF receivers:

Rotate or click the knob RF receiver will flicker once The receiver is paired with the RF receiver will flicker once Click "Learning Key" on RF receiver, or re-power on the receiver three times the knob

How to delete the pairing:

Press and hold down "Learning Key" on the receiver for over 3 seconds until connected LED lights flicker twice, which means the pairing is deleted successfully.

Wiring diagram





AC 100-240V

Installation

